Management Options for Reducing Pesticide Concentrations in Urban Runoff

Robert Budd, Yuzhou Luo, Michael Ensminger, Nan Singhasemanon

SETAC North America Annual Conference Sacramento, California November 6th, 2018






Management Options

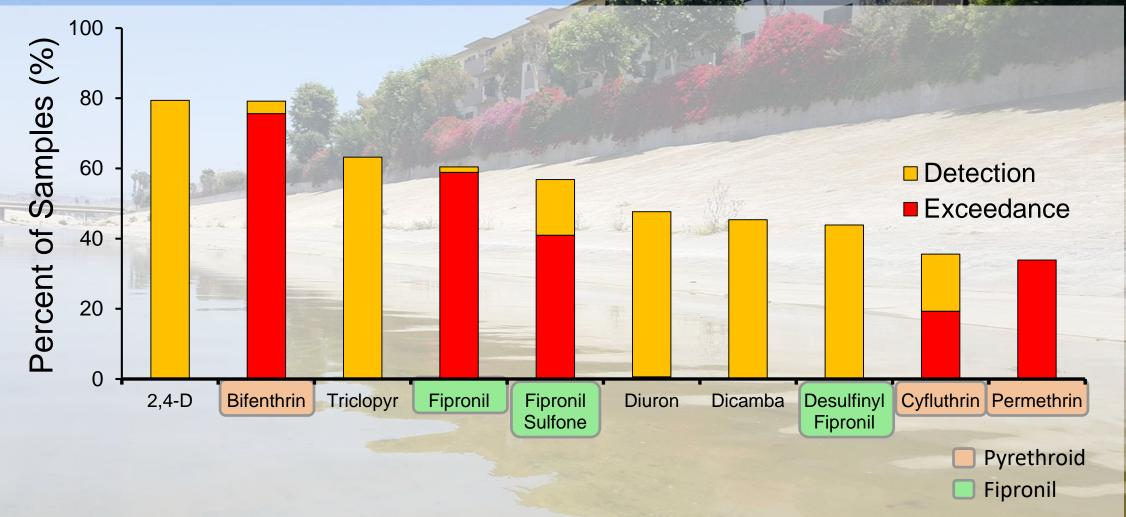


Locations & Timing

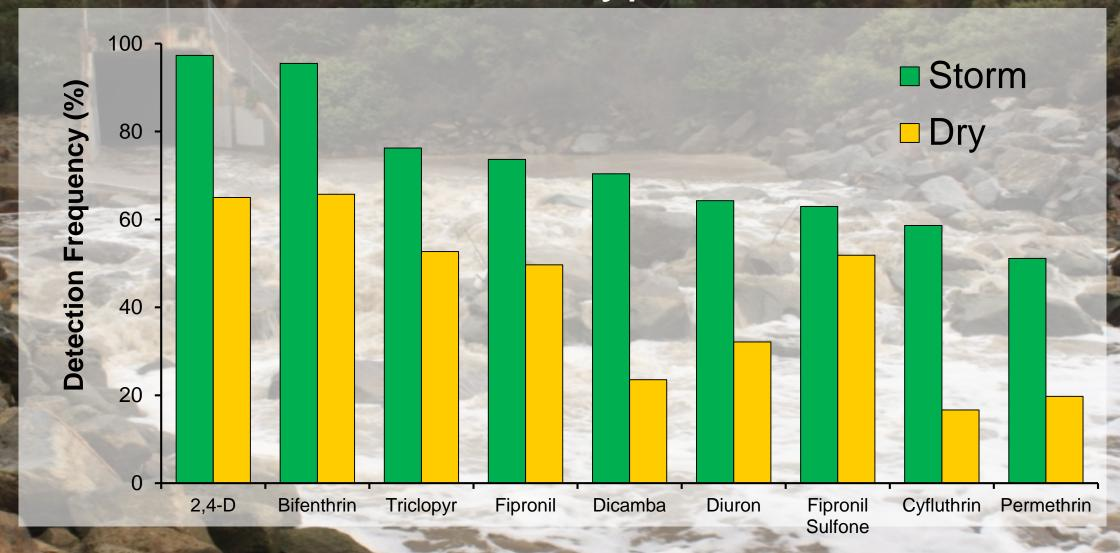


Mitigation Options

Pesticides Detected In California Urban Waterways




Event Type



Example 1: Regulations

- Surface Water Pyrethroid Regulations went into effect 2012
- Professional applicators applying pyrethroid-containing products
- Reduce amount of pyrethroids in runoff



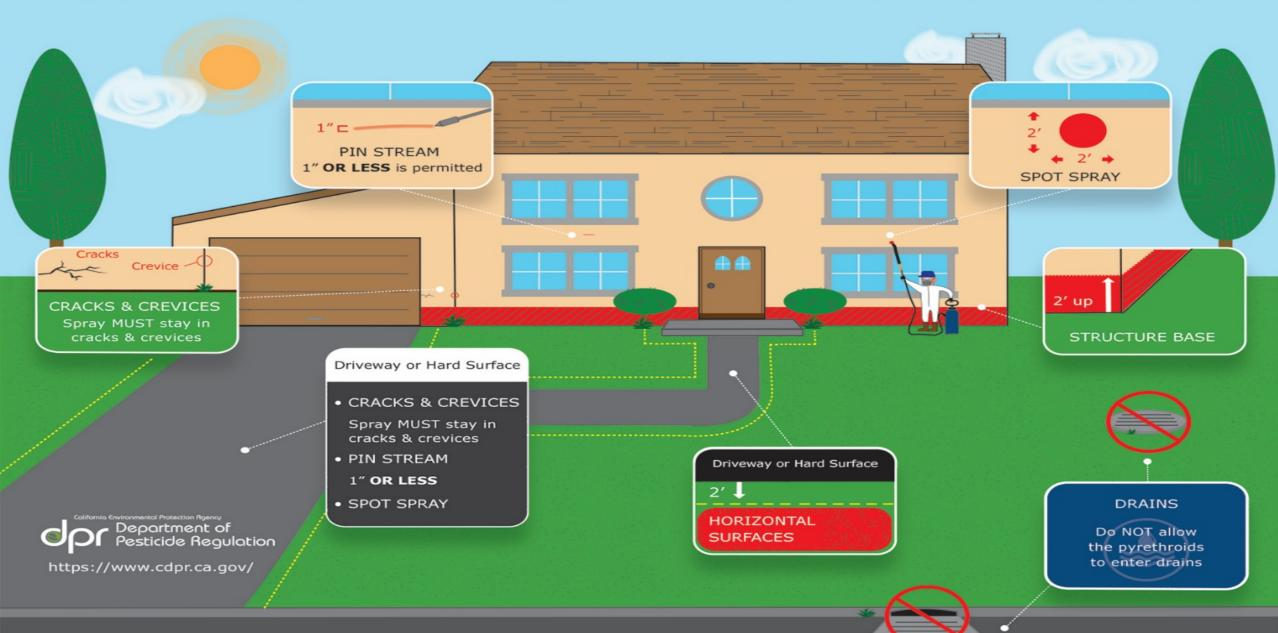
Early Understanding

- > High detection frequency
- > Concentrations found at potentially toxic levels to aquatic organisms
- > Impervious surfaces primary conduit for offsite transport
- > Applications to driveways serve as source for long periods after applications
 - Jiang, W. et al. 2012. Runoff of pyrethroid insecticides from concrete surfaces following simulated and natural rainfalls. Water Research, 46(3):645-652.
 - Hanzas, J. et al. 2011. Runoff transport of pyrethroids from a residential lawn in Central California. Journal of Environmental Quality, 40(2): 587-597.
 - Jorgenson, B., and T. Young. 2010. Formulation effects and the off-target transport of pyrethroid insecticides from urban hard surfaces. Environmental Science and Technology, 44(13):4951-4957.





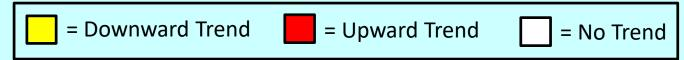
SURFACE WATER REGULATIONS



DPR Monitoring Trends 2008-2018

- ➤ All data at long-term monitoring sites from 2008-2018
- Mann-Whitney and Kendall's tau non-parametric tests
- \rightarrow Highlighted if either test significant ($\alpha = 0.05$)
- No trends observed for Esfenvalerate, Lambda-cyhalothrin, Permethrin

Region	Test	Bifenthrin	Cyfluthrin	Cypermethrin	Deltamethrin
State	All				
	All Data				
	Stormdrain				
Northern	Receiving Water				
	Storms				
	Dry				
	All				
	Stormdrain				
Southern	Receiving Water				
	Storms				
	Dry				



Example 2: Label Changes

- > Products with new labels began circulating in California in January, 2018
- Reduce fipronil concentrations in runoff
- Maintain practical, <u>effective</u> pest control
- Involve all stakeholders
- Evaluate efficacy under real world conditions

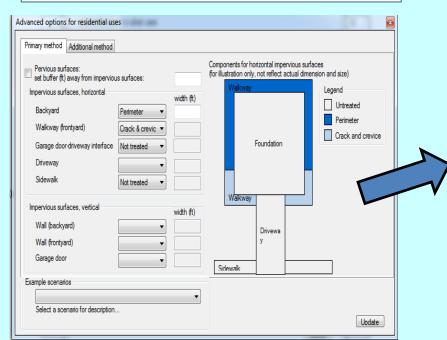


Backyard.com

DPR PREM Model Estimations

Model Parameters

- Product dilution
- Applications to driveway
- Bandwidth
- Volume
- Applications per year



		Application to garage door/ driveway interface		Application around house			Predicted reduction from baseline	
	Product Dilution	volume	Rate	Swath @ volume	Baseline Rate	Applications per year	Applied mass	Estimated environmental concentration
	0.06%	1 ft @ 2 qt	1x	1 ft @ 2 qt	1x	2		Baseline
	0.06%			1 ft @ 2 qt	1x	1	55%	31%
	0.06%	≤1 in @ 1 qt	6x	≤1 in @ 1 qt	6x	1	75%	54%
	0.06%	≤1 in @ 2 qt	12x	≤1 in @ 2 qt	12x	1	50%	8%
	0.06%			≤1 in @ 2 qt	12x	2	10%	24%
	0.06%			≤1 in @ 1 qt	6x	2	55%	62%
7	0.03%			1 ft @ 2 qt	1/2x	2	55%	62%
	0.03%			6 in @ 1 qt	1/2x	4	55%	83%
	0.03%			6 in @ 1 qt	1/2x	4	55%	89%

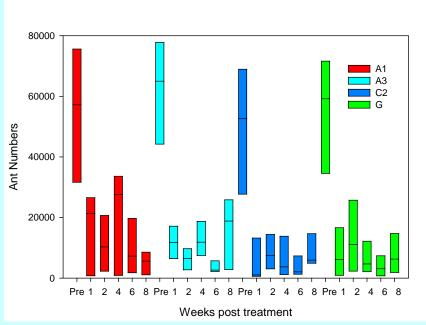
University of California

Washoff studies

- Runoff study under restricted application scenarios
- Observed ant populations (efficacy)
- Measured runoff concentrations
- No differences in efficacy between trials





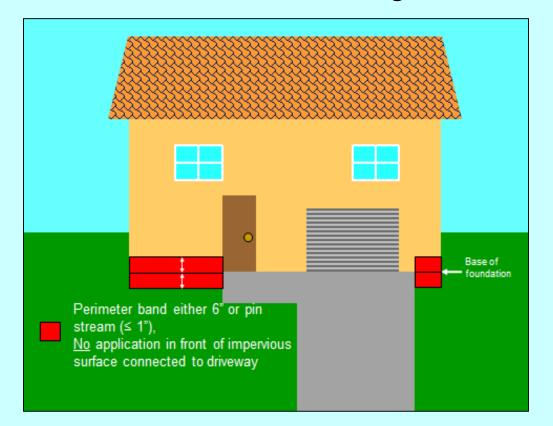


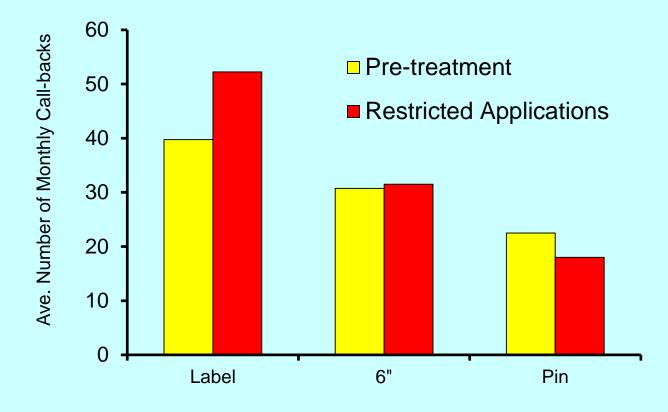


Pest Control Operators

Field Trials

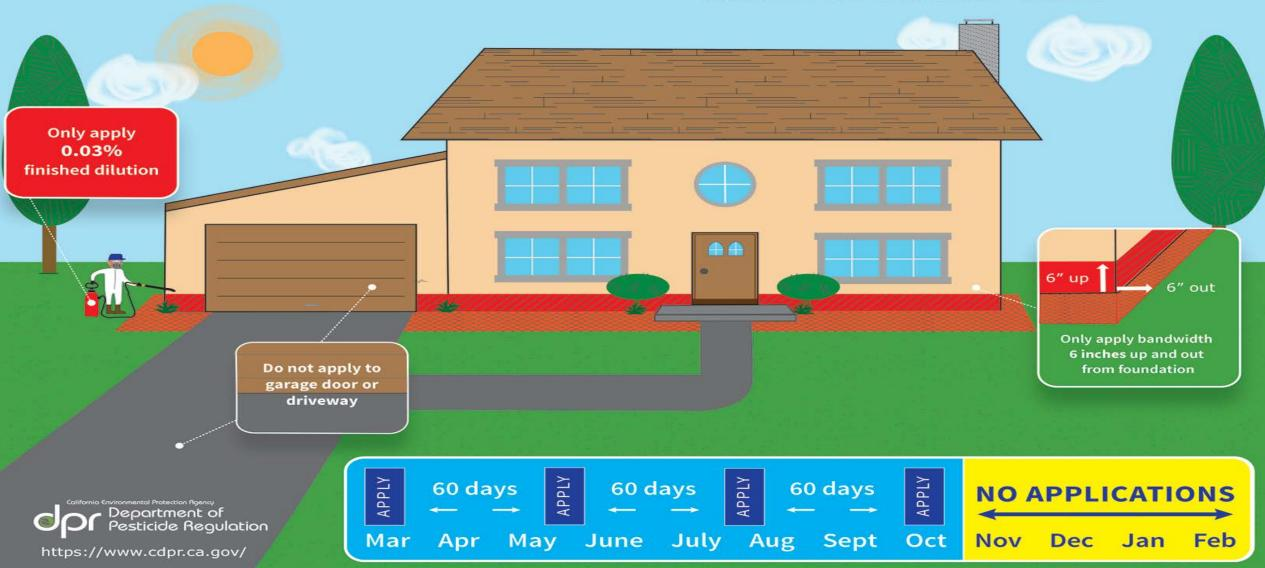
- Restricted applications on regularly scheduled routes
- Large number of homes (2000+)
- No change in number of call-backs





NEW CALIFORNIA FIPRONIL LABELS

*DOES NOT AFFECT TRAPS OR BAIT PRODUCTS



Outreach and Education



Professional Applicators



Public

Regulations Not As Effective If No One Knows About Them!

Challenge – Human Behavior Affects Outcome



Questions?

DPR Website: www.cdpr.ca.gov